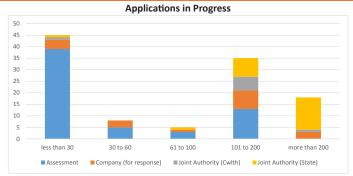
shboard Report - Februar

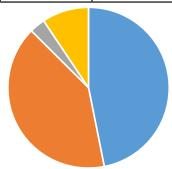


Application Status	Less than 30	30 to 60	61 to 100	101 to 200	more than 200	Total
Assessment	39	5	3	13	0	60
Company (for response)	4	3	1	8	3	19
Joint Authority (Cwlth)*	1	0	0	6	1	8
Joint Authority (State)	1	0	1	8	14	24
Total	45	8	5	35	18	111

Joint Authority (Cwlth)* includes Commonwealth Minister

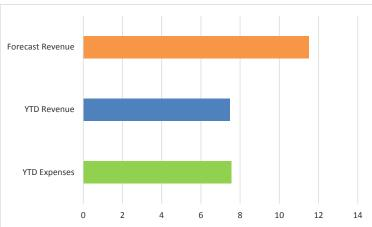
Joint Authority for Decision

Application Type	Joint Authority (Cwlth)*	Joint Authority (State)	Total
Initial Application	7	8	15
Rate of Recovery			
Renewal	0	13	13
Surrender			
Suspension and Extension	0	1	1
Variation	1	2	3
Total	8	24	32



■ Initial Application ■ Renewal ■ Suspension and Extension ■ Variation

Finance \$M



Completed Applications

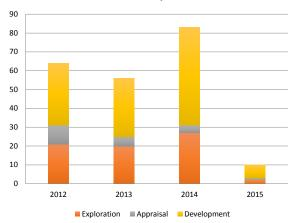
Decision Maker	In Progress	February 2015 Completed	Completed YTD
Applications for JA Decision	82	226	37
Applications for TA Decision	26	116	111
Commonwealth Minister (GHG)	3	0	0
Total	111	442	148

Data Submissions Outstanding February

Activities	Less than 30	30 to 60	61 to 100	101 to 200	more than 200	Total
All Activities	8	7	9	1	8	33
All Wells	1	7	0	0	0	8
Wells (Basic)	1	0	0	0	0	1
Wells (Interp)	0	7	0	0	0	7
All Surveys	7	0	9	1	8	25
New Surveys (Basic)	7	0	7	1	8	23
New Surveys (Interp)	0	0	2	0	0	2

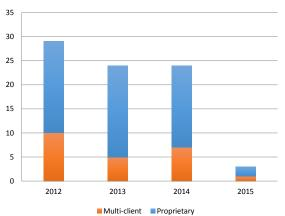
Trend for compliance with data submission requirements is improving.

Wells Completed



Wells	2014	Jan-15	Feb-15
Commenced	73	2	11
In progress	13	10	7
Suspended	14	12	10
Completed	83	5	5

Surveys Completed



Surveys	2014	Jan-15	Feb-15
Commenced	24	3	0
In progress	4	2	5
Suspended	1	0	0
Completed	22	3	0

